MELBOURNE PANCHE











EN 16139 (su richiesta)

D.LGS. 81 del 2008 CAM (su richiesta)

1IM (su richiesta)

CLASSE 1 (su richiesta)

DESCRIPTION

The Melbourne bench collection is designed to meet various needs, offering a functional and durable solution for environments that require practicality without compromising on style. With a simple and appealing design, these benches pass all safety tests, ensuring reliability and long-term durability. Available in two versions – upholstered or plastic – the Melbourne benches can be customized with the addition of a practical storage table, providing extra functionality. Thanks to their sturdy and stable structure, they are perfect for furnishing welcoming and comfortable waiting areas, seamlessly integrating into professional and public spaces. Ideal for those seeking versatile and high-quality furnishings, the Melbourne benches represent the perfect combination of comfort, durability, and essential design.

SHELL



CS White NCS



Green



Dark blue

Black NCS 9000-N


/hite NCS Sa 0500-N

Sand RAL 1019

Green Dark grey
Pantone NCS 7500-N
7495EC

Dark blue NCS 6020-R90B

LEGS FRAME



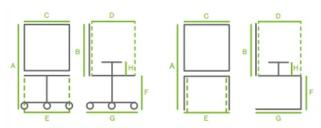
WEIGHT AND WARRANTY



5 YEARS Considering the maximum weight recommended by ITALIAN SEDIOLITI. For warranty conditions, please refer to the general sales conditions at the beginning of the list.

THE PHOTO MAY INCLUDE OPTIONAL

DIMENSIONS



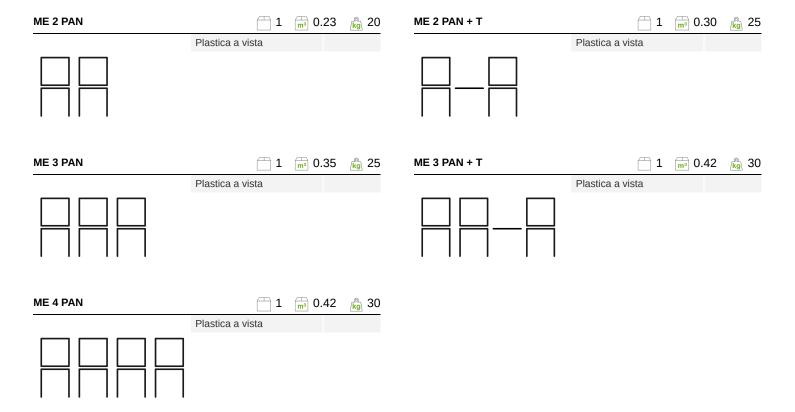
	Α	В	С	D	E	F	G	Н
ME 2 PAN	80	35	44	48	116	47	62	
ME 2 PAN + T	80	35	44	48	171	47	62	
ME 3 PAN	80	35	44	48	171	47	62	
ME 3 PAN + T	80	35	44	48	226	47	62	
ME 4 PAN	80	35	44	48	226	47	62	

SHELL Visible plastic, perforated backrest



FRAME

Rectangular tube beam 80x40x2 and inverted "T" steel leg, black painted

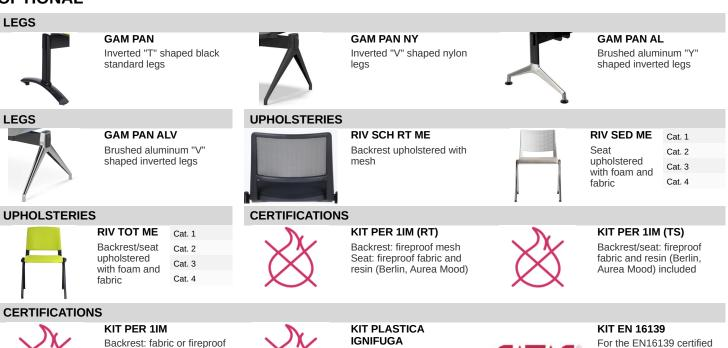


OPTIONAL

mesh

Seat: fireproof fabric and

resin (Alba, Bonday, King, Mini&Melange, Inca). Please contact one of our sales representatives



color

Fireproof plastic in black

version, please contact one

of our sales representatives